# ABA Standard 509 – Required Disclosures

DECEMBER 2022

IAUPR

SCHOOL OF LAW

Inter-American University of Puerto Rico-School of Law is approved by the Council of the Section of Legal Education and Admissions to the Bar of the American Bar Association, 321 North Clark Street, Chicago, IL 60654, 312-988-6738.

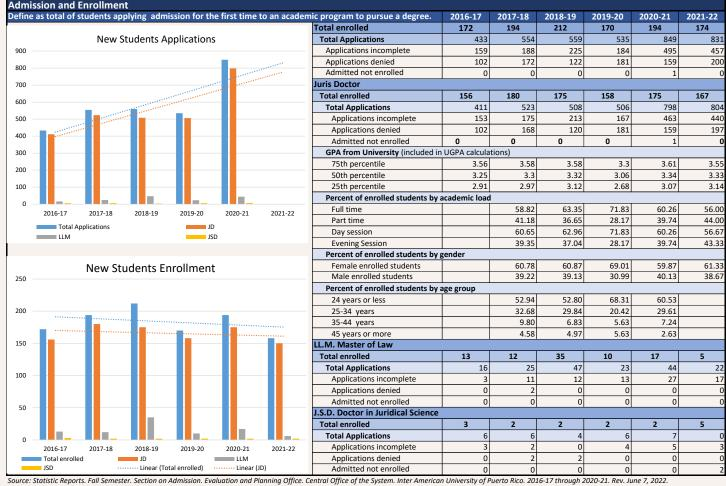
In compliance with ABA Standard 509, the following information about Inter American University of Puerto Rico - School of Law and its JD Program is provided to current and prospective students. The 2022 Standard 509 Information Report is compiled from the information submitted in the annual ABA questionnaire.

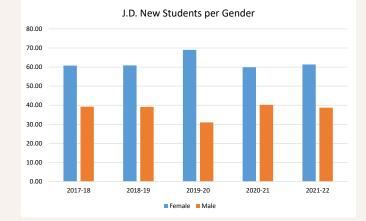
Section 509 (b): A law school shall publicly disclose on its website, in the form and manner and for the time frame designated by the Council, the following information:

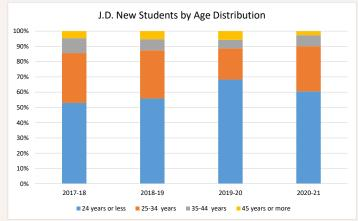
(1)Admissions including applications, offers, matriculants. Standard 509 (b)(1).

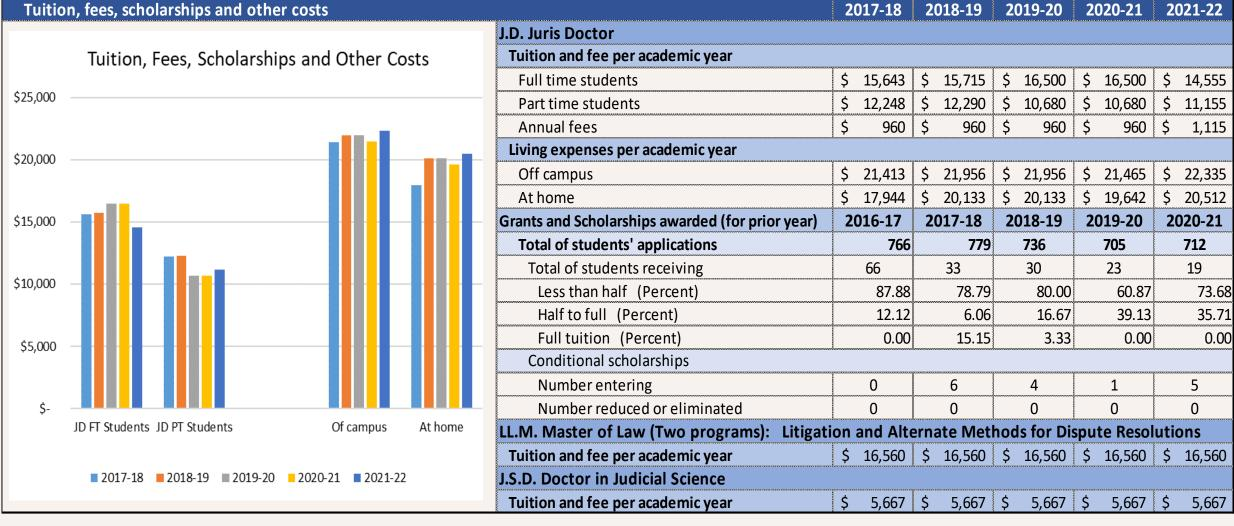
Visit

https://abarequireddisclo sures.org/Disclosure509.a





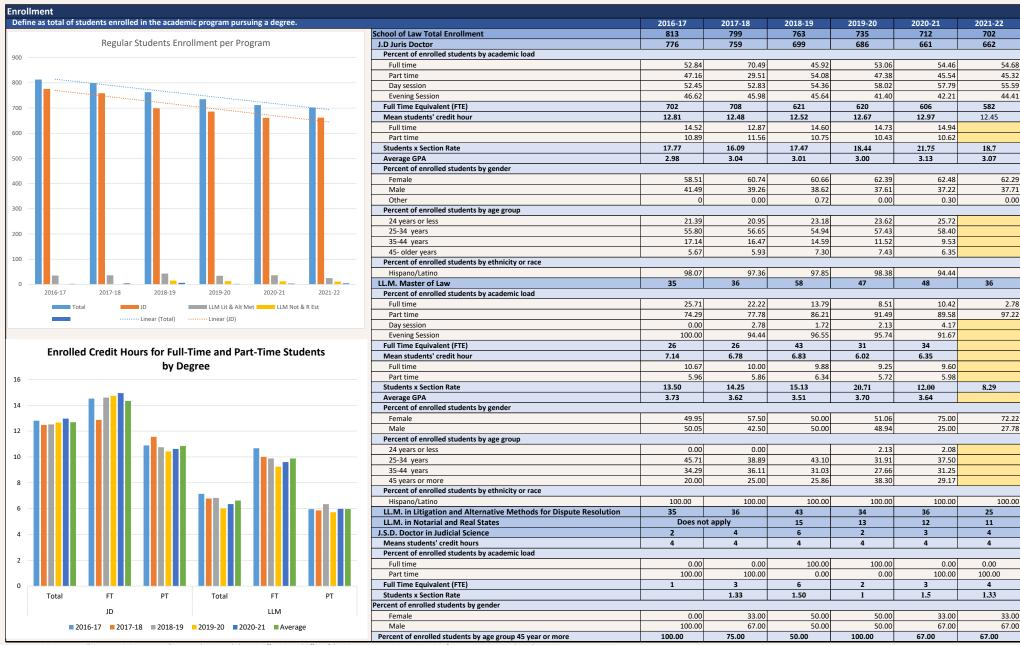




- (2) Tuition and fees, living expenses, and grants and scholarships. Standard 509 (b)(2)
- (3) Conditional scholarships. Standard 509 (b)(3) and (d) and Interpretation 509-3.

Visit <a href="https://abarequireddisclosures.org/Disclosure509.aspx">https://abarequireddisclosures.org/Disclosure509.aspx</a>

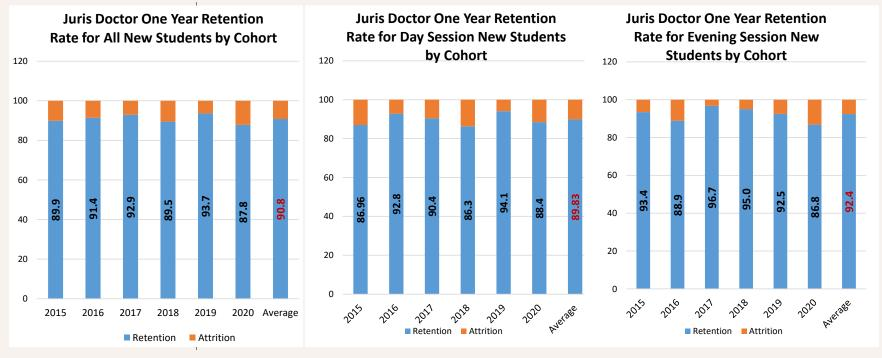
#### (4) Regular enrollment data, including academic, transfer, and other. Standard 509 (b)(4)



r Retention							
	ne same cohort enrolled in the following (second)	2015-16	2016-17	2017-18	2018-19	2019-20	2020-21
	J.D. Juris Doctor						
	Total enrolled students in original cohort	168	151	155	162	142	148
	Total Enrolled Students in second year	89.88	91.39	92.90	89.51	93.66	87.84
	Daytime enrolled students in original cohort	92	97	94	102	102	95
	Percent Enrolled Students in second year	86.96	92.78	90.43	86.27	94.12	88.42
	Evening enrolled students in original cohort	76	54	61	60	40	53
	Percent Enrolled Students in second year	93.42	88.89	96.72	95.00	92.50	86.79
	LL.M. Master of Law in Litigation and Alternative Me	thods for Di	spute Resolu	ıtion		94.12	
	Total enrolled students in original cohort	13	12	14	20		6
	Total Enrolled Students in second year		100.00	64.29			
	LL.M. Master of Law in Notarial and Real States						
	Total enrolled students in original cohort				15		
	Total Enrolled Students in second year						

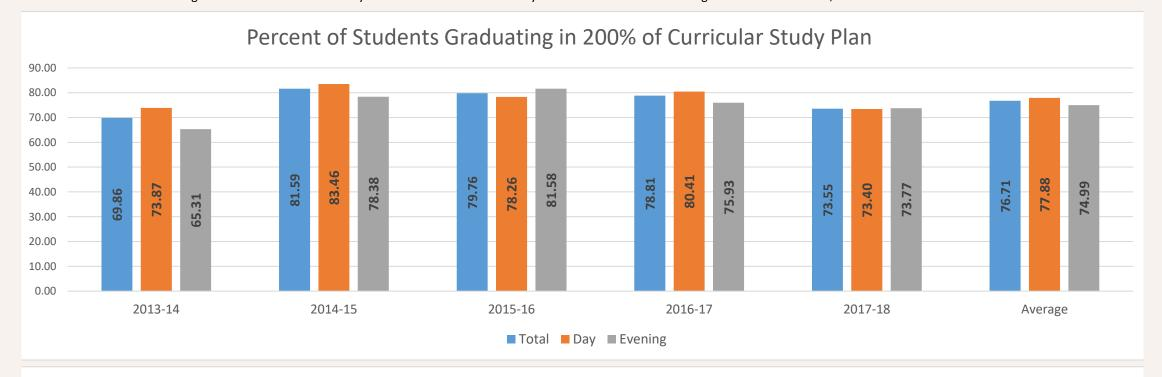
Source: Evaluation and Planning Office. Central Office of the System. Inter American University of Puerto Rico. 2015-16 through 2020-21. Rev. June 9, 2022.

One Year
Define as academic



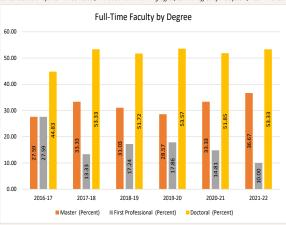
Graduation										
200 % Graduation Rates for Cohorts:		2012-13	2013-14	2014-15	2015-16	2016-17	2017-18			
Defined as percent of students earning the	J.D. Juris Doctor									
degree in 200% or less of the curricular	Total enrolled Students	128	209	201	168	151	155			
granted time: five years or more for day	Percent Graduate Students	73.41	69.86	81.59	79.76	78.81	73.55			
session and six or more for evening session.	Day session total enrolled students	ents								
	Percent day session graduate students	Not available	73.87	83.46	78.26	80.41	73.40			
	Evening session total enrolled students	Not available	98	74	76	54	61			
	Percent evening session graduate students		65.31	78.38	81.58	75.93	73.77			
	LL.M. Master of Law in Litigation and Alternative Methods for Dispute Resolution									
	Total Enrolled Students	29	11							
	Percent Graduate Students	93.66	81.83							
	LL.M. Master of Law in Notarial and Real States									
	Total Enrolled Students									
	Percent Graduate Students									

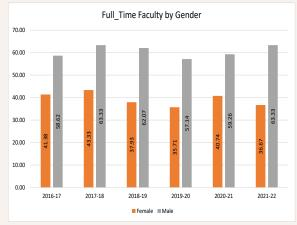
Source: Evaluation and Planning Office. Central Office of the System. Inter American University of Puerto Rico. 2015-16 through 2020-21. Rev. June 9, 2022.

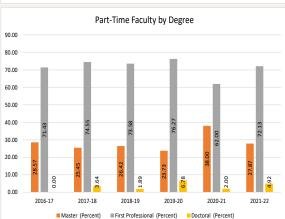


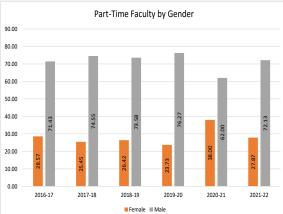
k, Tenure, Degrees		2016-17	2017-18	2018-19	2019-20	2020-21	2021-22
	Full faculty ranks	29	30	29	28	27	30
Full-Time Faculty by Rank (%)	Professor (Percent)	58.62	56.67	58.62	57.14	59.26	43.33
0.00	Associate (Percent)	20.69	26.67	17.24	25.00	3.64	30.00
	Assistant (Percent)	20.69	16.67	24.14	17.86	7.41	6.67
0.00	Clinic Professor						3.33
	Honorary						13.33
0.00	Full time faculty degrees	29	30	29	28	27	30
	Master (Percent)	27.59	33.33	31.03	28.57	33.33	36.67
0.00	First Professional (Percent)	27.59	13.33	17.24	17.86	14.81	10.00
	Doctoral (Percent)	44.83	53.33	51.72	53.57	51.85	53.33
0.00 - 🖁 💆 💆	Full time faculty gender	29	30	29	28	27	30
, , , , , , , , , , , , , , , , , , , ,	Female	41.38	43.33	37.93	35.71	40.74	36.67
0.00	Male	58.62	63.33	62.07	57.14	59.26	63.33
25. 24. 14 25. 26. 27. 27. 27. 27. 27. 27. 27. 27. 27. 27	Part time faculty degrees	49	55	53	59	50	61
	Master (Percent)	14.29	14.55	18.87	16.95	28.00	29.51
mi ki	First Professional (Percent)	85.71	81.82	79.25	69.49	70.00	65.57
0.00 2016-17 2017-18 2018-19 2019-20 2020-21 2021-22	Doctoral (Percent)	0.00	3.64	1.89	6.78	2.00	4.92
2016-17 2017-18 2018-19 2019-20 2020-21 2021-22	Part time faculty gender	49	55	53	59	50	61
■ Professor (Percent) ■ Associate (Percent) ■ Assistant (Percent)	Female	28.57	25.45	26.42	23.73	38.00	27.87
■Clinic Professor ■Honorary	Male	71.43	74.55	73.58	76.27	62.00	72.13
	Total of faculty members	78	85	82	87	77	91

Source: Statistic Reports: Fall Semester, Evaluation and Planning Office, Central Office of the System, Inter American University of Puerto Rico, 2016-17 through 2020-21. Rev June 6, 202.







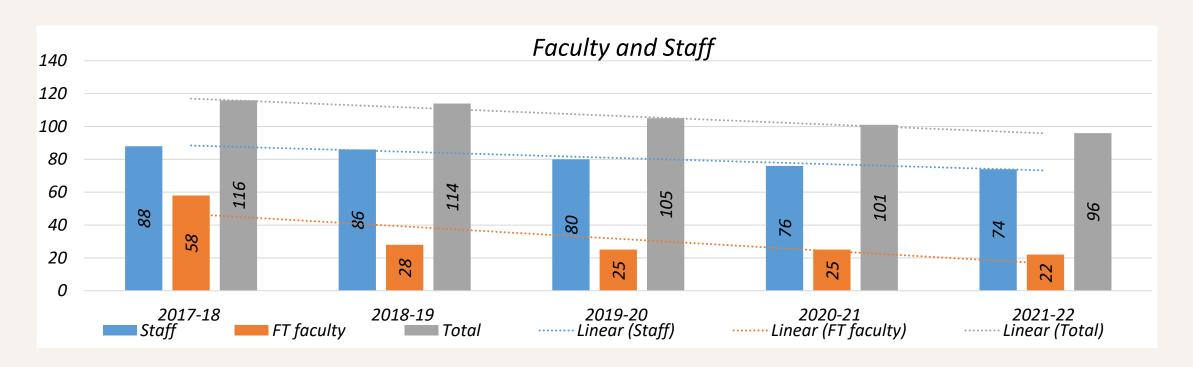


## (5) Numbers of full-time and part-time faculty, professional librarians, and administrators. Standard 509 (b) (5)

**Visit** https://abarequireddisclosures.org/Disclosure509.aspx

Library staff composition is one director, five full time librarians, two part time librarians, seven part time assistant librarians and two administrative staff. The Library has four administrative divisions: References Services, Acquisition and Cataloguing, Specials Collection Area, and the Director's Office.

	Full time	Part time
Director	1	
Librarians	5	2
Assistant Librarians	7	
Administrative Officers	2	



### **Faculty and Staff per Year and Gender**

	2017-18			2	018-19		2	2019-20		2	2020-21		20	)21-22	
	Female	Male	Total	Female	Male	Total	Female	Male	Total	Female	Male	Total	Female	Male	Total
Staff	50	38	88	48	38	86	37	43	80	40	36	76	39	35	74
FT faculty	11	17	28	11	17	28	9	16	25	9	16	25	8	14	22
Total	61	55	116	59	55	114	46	59	105	49	52	101	47	49	96

(6) Curriculum: Class sizes for first-year and upperclass courses; number of seminar, clinical and cocurricular offerings. Standard 509 (b) (6)

Visit

https://abarequireddisclosures.org/Disclosure50 9.aspx

(7) Employment outcome. Standard 509 (b) (7) and Interpretation 509-2

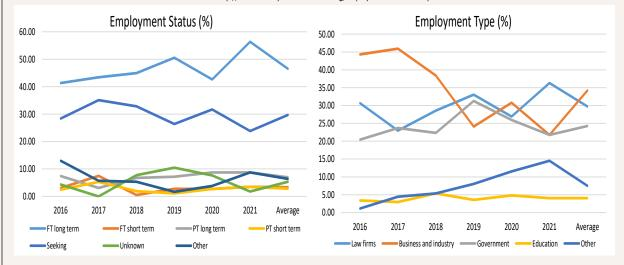
Visit Section of Legal Education - ABA Required Disclosures

http://abarequireddisclosures.org/EmploymentOut comes.aspx and/or

http://www.derecho.inter.edu/servicios/internaciona lizacion-ubicacion-empleo/

Juris Doctor Employ	ment Summary	2016	2017	2018	2019	2020	2021	Average
	Employment Status (amount)	162	228	207	182	183	172	189
	Full time long term (Percentage)	41.36	43.42	44.93	50.55	42.62	56.40	46.55
	Full time short term (Percentage)	3.09	7.46	0.48	2.75	2.73	3.49	3.33
	Part time long term (Percentage)	7.41	3.07	6.76	7.14	8.74	8.72	6.97
	Part time short term (Percentage)	2.47	5.26	1.93	1.10	2.73	3.49	2.83
	Seeking (Percentage)	28.40	35.09	32.85	26.37	31.69	23.84	29.71
	Employment status unknown (Percentage)	4.32	0.00	7.73	10.44	7.65	1.74	5.31
	Other (Percentage)	12.96	5.70	5.31	1.65	3.83	8.72	6.36
	Employment type (amount)	88	135	112	112	104	124	113
	Law firms (Percentage)	30.68	22.96	28.57	33.04	26.92	36.29	29.74
	Business and industry (Percentage)	44.32	45.93	38.39	24.11	30.77	21.77	34.21
	Government (Percentage)	20.45	23.70	22.32	31.25	25.96	21.77	24.24
	Education (Percentage)	3.41	2.96	5.36	3.57	4.81	4.03	4.02
	Other (Percentage)	1.14	4.44	5.36	8.04	11.54	14.52	7.50
	Employment location (amount)	86	125	105	104	94	118	105
	Puerto Rico (Percentage)	95.35	91.20	97.14	96.15	94.68	94.07	94.77
	Out of Puerto Rico (Percentage)	4.65	8.80	2.86	3.85	5.32	5.93	5.23

Source: American Bar Association SECTION OF LEGAL EDUCATION: http://www.abarequireddisclosures.org/EmploymentOutcomes.aspx.

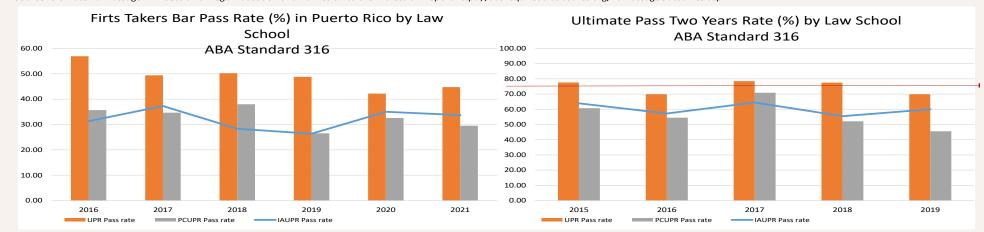


#### (8) Bar passage data. Standard 509 (b) (8)

### V<u>isit</u> Section of Legal Education – ABA Required Disclosures

http://www.abarequireddisclosures.org/barpassageoutcomes.aspx.

Define as percent of alumni passing	First Time Bar Passage	2015	2016	2017	2018	2019	2020	2021			
the Bar Examination in compliance	Inter American University of Puerto Rico										
with the Standard 316 of the ABA's	Total first time takers in any jurisdiction		166	185	180	182	120	95			
Section of Legal Education and	Total who pass the bar in any jurisdiction		52	69	51	48	42	32			
Admission to the Profession.	Law School pass rate		31.33	37.30	28.33	26.37	120 42 7 35.00 147 62 0 42.18 89 29 2 32.58 2020	33.			
	University of Puerto Rico										
	Total first time takers in any jurisdiction		181	83	219	166	147	114			
	Total who pass the bar in any jurisdiction		103	41	110	81	62	51			
	Law School pass rate		56.91	49.40	50.23	48.80	42.18	44.			
	Pontific Catholic University of Puerto Rico										
	Total first time takers in any jurisdiction		143	127	79	132	89	105			
	Total who pass the bar in any jurisdiction		51	44	30	35	29	31			
	Law School pass rate		35.66	34.65	37.97	26.52	32.58	29.			
	Ultimate Bar Passage (Two years prior)	2015	2016	2017	2018	2019	2020	2021			
	Inter American University of Puerto Rico										
	Graduates who sat for Bar within two years of graduation	155	180	138	175	150					
	Passed	99	103	89	97	90					
	Pass rate	63.87	57.22	64.49	55.43	60.00					
	University of Puerto Rico										
	Graduates who sat for Bar within two years of graduation	165	166	144	169	156					
	Passed	128	116	113	131	109					
	Pass rate	77.58	69.88	78.47	77.51	69.87					
	Pontific Catholic University of Puerto Rico										
			422	127	144	123					
	Graduates who sat for Bar within two years of graduation	191	123	127	144	123					
	Graduates who sat for Bar within two years of graduation Passed	191 116	67	90	75	56					



- (9) Refund policies. Standard 509 (c) (1) Visit <a href="http://www.derecho.inter.edu/servicios/recaudaciones/">http://www.derecho.inter.edu/servicios/recaudaciones/</a>.
- (10) Curricular offerings Standard 509 (c) (2) and Interpretation 509-1 Visit <a href="http://www.derecho.inter.edu/futuros-estudiantes/programas/">http://www.derecho.inter.edu/futuros-estudiantes/programas/</a>.
- (11) Academic calendar Standard 509 (c) (2) and Interpretation 509-1 Visit <a href="http://www.derecho.inter.edu/servicios/registraduria/">http://www.derecho.inter.edu/servicios/registraduria/</a> ..
- (12) Academic requirements Standard 509 (c) (2) and Interpretation 509-1 Visit <a href="http://www.derecho.inter.edu/futuros-estudiantes/programas/">http://www.derecho.inter.edu/futuros-estudiantes/programas/</a>.
- (13) Policies regarding the transfer of credit earned at another institution of higher education. Standard 509 (c) (3)

  Visit <a href="http://www.derecho.inter.edu/futuros-estudiantes/admisiones/">http://www.derecho.inter.edu/futuros-estudiantes/admisiones/</a>.